WOLF CKL EVO COMPACT VENTILATION UNIT

FAST & PERFECT FROM PLANNING TO INSTALLATION



THE BENCHMARK FOR COMPACT UNITS - NEW AND IMPROVED

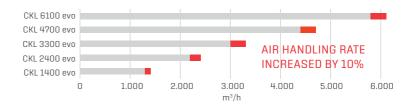
CKL EVO

EVEN MORE POSSIBILITIES

FROM THE INITIAL CONCEPT

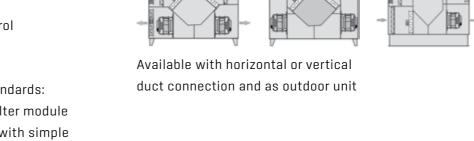
The highest quality and hygienic standards, unparalleled compactness combined with intelligent ease of installation - properties that already make the CKL compact device series a success. And the EVOlution begins: With practical, state-of-the-art new features and increased performance values, WOLF has completely revised the product series.

Thanks to the outstanding achievements of our development engineers:
Higher air handling rates at the same or smaller appliance dimensions compared with the previous product line.



Numerous extension options:

- Expanded integrated control
- Even more accessories
- Increased heating output
- Equipped to satisfy all standards:
 Double filter and pocket filter module
- Monitoring of the system with simple Smartset access via app and PC





PLANNED IN 5 MINUTES WITH THE

5-MINUTE COMPACT CONFIGURATOR

Exporting of:

- 2D and 3D drawings
- Technical data
- BIM data





Custom-built in

13 business days





DEVELOPED FOR HYGIENIC, EFFICIENT OPERATION


AND SIMPLE MAINTENANCE











Eurovent and RLT certified as standard, VDI 6022 compliant

Simple operation

New **touch control unit** for operating the entirely integrated control




Maximum efficiency

Fans of the **newest** generation

Boost damper

Unique operating modes for the very highest efficiency through clever use of circulating air with the **boost damper**



BY PERFECTIONISTS FOR EXPERTS

THE MOST INSTALLATION-FRIENDLY UNIT ON THE MARKET



Extremely compact dimensions




Unique lengthwise separation for easy transport of the larger CKL 4700 evo and CKL 6100 evo indoor units



Easy lifting makes handling at the construction site child's play



No need to drill holes in outdoor units for running supply lines



Heating - cooling - ventilation in a single package. The Clima Split system is easy to expand and can be installed in just a few steps.





		CKL-iH/-iV-1400 EVO	CKL-iH/-iV-2400 EVO	CKL-iH/-iV-3300 EVO	CKL-iH/-iV-4700 EVO	CKL-iH/-iV-6100 EVO
Length*	mm	1525	2033	2033	2237	2237
Depth	mm	750	750	950	1360	1665
Total height	mm	1309 / 1315	1716 / 1720	1716 / 1720	1716 / 1424	1716 / 1424
Duct connection	mm	Li 612x409 / 596x206	Li 612x612 / 596x307	Li 815x612 / 799x307	Li 1222x612 / 1222x356	Li 1527x612 / 1527x356
Weight of basic unit	kg	250	360	450	645	725
Nominal flow rate	m³/h	1400	2400	3300	4700	6100

^{*}With/without boost damper

	CKL-A-1400 EVO	CKL-A-2400 EVO	CKL-A-3300 EVO	CKL-A-4700 EVO	CKL-A-6100 EVO
Length*/** mm	1525	2033	2033	2237	2237
Depth (incl. roof) mm	815	815	1017	1425	1730
Total height mm	1455	1860	1860	1860	1860
Duct connection mm	Li 612x409	Li 612x612	Li 815x612	Li 1222x612	Li 1527x612
Weight kg	315	460	555	715	800
Nominal flow rate m³/h	1400	2400	3300	4700	6100

^{*}With/without boost damper

04.20/GB - Subject to modifications

WOLF GmbH Postfach 1380 84048 Mainburg, Germany

Tel. +49(0)8751/74-0 Fax +49(0)8751/74-1600

www.WOLF.eu info@WOLF.eu



^{**}Without hoods